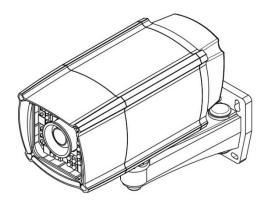


HD SDI 1080P ICR OSD 36 IR Bullet Camera



USER MANUAL

FEATURES

- SDI 1080P 1920 x 1080
- SDI / CVBS Output
- 1/2.8" Sony CMOS 2.0 Megapixel
- 6.0~50.0mm Varifocal Megapixel Lens
- 36 IR LED; Distance up to 250ft / 80m
- 120mA max @ 12V DC / 950mA max @ 24V AC
- 12V DC / 24V AC
- IP67 Rating



 $extcolor{1}{ extcolor{1}{ ex$

Specifications and appearance are subject to change without notice.





TO REDUCE THE RISK OF ELECTRICAL SHOCK,
DO NOT OPEN COVERS (OR BACK).
NO USER SERVICEABLE PARTS INSIDE.
REFER SERVICING TO QUALIFIED
SERVICE PERSONNEL.



Disposal of Old Electrical & Electronic Equipment (Applicable in the European Union and other European countries with separate collection systems.)

This symbol on the product or on its packaging indicates that this product shall not be treated as household waste. Instead it shall be handed over to the applicable collection point for the recycling of electrical and electronic equipment. By ensuring this product is disposed of correctly, you will help prevent potential negative consequences for the environment and human health, which could otherwise be caused by inappropriate waste handling of this product. The recycling of materials will help to conserve natural resources. For more detailed information about recycling of this product, please contact your local city office, your household waste disposal service or the shop where you purchased the product.

CAUTION

1. Never point the camera toward the sun

Do not expose the lens directly to the sun or to strong light as this may damage the pick-up device.

2. Handle this camera with care

Avoid any shock or bumping of the camera. Improper handling could damage the camera.

3. Requires a proper operating environment

This camera is designed for indoor or outdoor use. The allowable temperature range for operation of this camera is between $14^{\circ}F \sim 122^{\circ}F$ / $-10^{\circ}C \sim 50^{\circ}C$.

4. Clean the front face or lens

It is recommended that the surface be cleaned every 3~6 months. Cleaning should be done by using a chamois, a very fine soft cloth, lens tissue, or cotton tipped applicator and ethanol to carefully remove any fingerprint or dust.

5. Check the power source voltage

The power source voltage should be within the specified range. (Camera must meet the specifications). Camera must be connected to a surge protector at all times.

6. Objects and liquid entry

Never push objects of any kind into this camera as this may touch dangerous voltage points of short out parts that could result in a fire or electric shock. Never spill any kind of liquid on the video product.

7. Servicina

Do not attempt to service this video product by yourself as opening or removing covers may expose you to dangerous voltage or other hazards. Refer all service to qualified servicing personnel.

8. Damage requiring service

Unplug this video product from the wall outlet and refer service to qualified servicing personnel under the following conditions:

- a. When the power supply cord or plug is damaged.
- b. If liquid has been spilled, or objects have fallen into the video product.
- c. If the video product has been exposed to rain or water.
- d. If the video product has been dropped or the cabinet has been damaged.
- e. When the video product exhibits a distinct change in performance.

LIMITED WARRANTY

OKINA USA products are covered under warranty for one (1) year from the date of purchase. The warranty will automatically be voided if any of the following occurs:

1. Camera sticker is removed

If the camera sticker is removed, we will not be able to confirm any information regarding when and where the product was purchased. We have no other way to verify the purchase record without the serial number on the camera sticker; therefore, it should not be removed.

2. Camera is modified in any way

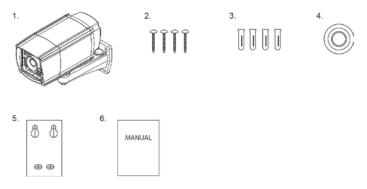
If the camera is scratched, damaged, or modified in a manner not described in this manual, the warranty will be voided immediately. It is the customer's responsibility to keep the camera in good condition.

3. Video or power cable is cut

The video cable and the power cable should not be tampered with. Cutting or modifying of the cables will result in termination of the warranty.

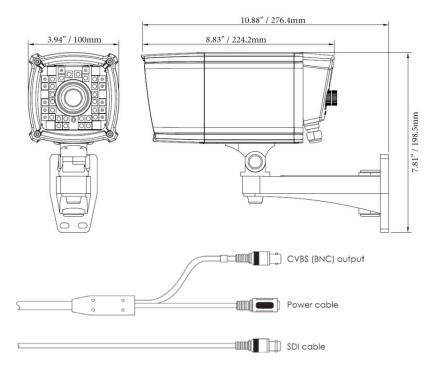
PACKAGE CONTENTS

- 1. One (1) HD2B36-8AVF650 Bullet Camera
- 2. Four (4) Wall Mounting Screws
- 3. Four (4) Wall Anchors
- 4. One (1) Rubber Washer
- 5. One (1) Sticker Mounting Template
- 6. One (1) User Manual

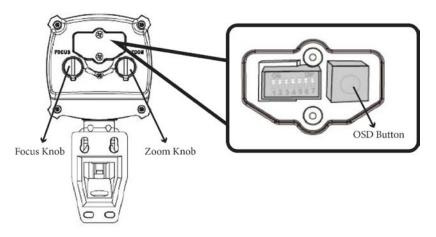


^{*} For any returns, please include all components listed above with original packaging in Resalable Condition. Absolutely No Returns will be accepted if any component is missing/damaged.

DIMENSIONS (Unit: inches / mm)



LENS & OSD ADJUSTMENTS



Remove the focus/zoom knob cover to access adjustment knobs.





OSD

MAIN MENU

DC J ATW
AUTO√
4
4
4
4
4

1. LENS

	DC	Default
LENS	VIDEO	N/A
	MANUAL	N/A

Vari-Focal lens can be installed on this camera.

Manual - Iris is adjusted manually

DC - Iris is adjusted automatically by the camera according to light conditions.

2. EXPOSURE

_	EXPOSURE	
SHUTTER AGC SENS-UP BRIGHTNESS ACCE DEFOG BACKLIGHT		1/60 LOW OFF 045 OFF OFF
RETURN		RET

EXPOSURE				
SHUTTER	1/60,FLK,1/250,	1/500,1/1000,1/20	00,1/5000,1/10000,	
	1/50000,X2,X4,X	X6,X8,X10,X15,X2	0,X25,X30,AUTO	
AGC	MIDDLE, HIGH,	LOW		
SENS-UP	AUTO	SENS-UP	X2,X4,X6,X8,X10,X1	5,
			X20,X25,X30	
		RETURN	RET / END	
	OFF			
BRIGHTNESS	0~100			
ACCE	OFF,LOW,MIDD	LE.HIGH		
DEFOG	OFF,LOW,MIDD	LE.HIGH		
	OFF			
	BLC	GAIN	MIDDLE,HIGH,LOW	
		AREA	POSITION	SIZE,RET,AGAIN
		DEFAULT		
		RETURN	RET	
BACKLIGHT	HBLC	SELECT	AREA1,AREA2,ARE	A3,AREA4
DACKLIGHT		DISPLAY	ON,OFF	
		LEVEL	0~100	
		MODE	ALL DAY, NIGHT	
		BLACK MASK	ON,OFF	
		DEFAULT		
		RETURN	RET / END	
RETURN	RET / END		•	

SHUTTER

AES (auto electronic shutter) - the camera automatically sets the optimum shutter speed.

FL - flicker less mode avoids interference from light sources (recommended for video-iris or DC-iris lenses only).

FIXED - forces a fixed shutter speed.

AGC

Regulate the gain or amplification of the video signal, mainly used in low-light conditions with the iris fully open.

Can be used only when DAY&NIGHT is not set to AUTO.

SENSE UP

Allow user selectable digital show shutter speed in order to allow extra light into a camera thereby providing higher sensitivity in low light conditions.

ACCE (DWDR)

Stand for Adaptive Contrast and Color Enhancement which is equivalent to dynamic range reduction technique.

The contrast ratio of the image can be effectively expressed and the edge information can be improved in order to enhance the overall visibility of the image.

DEFOG

Improves the clarity of images taken in poor conditions such as fog, smoke, rain or snow. Applied to live or recorded color video, it provides real time results and displays visual details that would normally have been difficult to distinguish.

3. WHITE BAL

WHITE BAL		
ATW		
AWC> SET		
INDOOR		
OUTDOOR		
MANUAL	BLUE	0~100
	RED	0~100
	RETURN	RET / END

4. DAY&NIGHT

DAY&NIGHT		
AUTO	DELAY	0~60
	N-D(AGC)	0~100
	N-D(AGC)	0~100
	RETURN	RET / END
COLOR		
B/W	BURST	ON,OFF
	IR SMART	ON,OFF
	IR LED	ON,OFF
	IR PWM	0~100
	RETURN	RET / END
EXT		

5. NR

1417			
NR			
2DNR	OFF,ON		
3DNR	ON	S-LEVEL	0~100
		E-LEVEL	0~100
		RETURN	RET / END
LEVEL	0~100		
SMART NR	ON,OFF		
RETURN	RET / END		_

SMART NR.

Avoid over exposure problem when the camera is focus on area with wall.

6. SPECIAL

SPECIAL				
CAM TITLE	OFF			
	ON	0123456789ABCE	DEFGHIJKLMNOPQ	RSTUVWXYZ<>
	ON	CLR POS END		
	FREEZE	OFF,ON		
	MIRROR	OFF,MIRROR,V-FLIP,ROTATE		
		OFF		
			PIP	OFF,ON
D EFFECT	D-ZOOM		D-ZOOM	X2.0~62.0
D-EFFECT	D-200M	ON	PAN&TILT	D-ZOOM
			DEFAULT	
			RETURN	RET / END
	NEG. IMAGE	OFF,ON		
	RETURN	RET / END		
	OFF			
		SELECT	AREA1,AREA2,AREA3	
		DISPLAY	OFF	
MOTION			ON	POSITION
WOTION	ON	SENSITIVITY	0~100	
		MOTION VIEW	OFF,ON	
		DEFAULT		
		RETURN	RET / END	
PRIVACY	OFF			
	ON	SELECT	AREA1~AREA8	
		DISPLAY	ON/POSITION	
		COLOR	1~16	·
		DEFAULT		

		RETURN	RET / END	
LANGUAGE	ENG			
DEFECT	LIV DPC	ON,OFF		
	LEVEL	0~60		
	STATIC DPC	ON,OFF		
	START			
	LEVEL	0~60		
	SENS-UP	X2,X4,X6,X8,X10,X15,X20		
	RETURN	RET / END		
RS485	CAM ID	0~255		
	ID DISPLAY	OFF		
	ID DISPLAT	ON	CAM 001~CAM 255	
	BAUD RATE	2400,4800,9600,19200,38400		
	RETURN	RET / END		
VERSION	110727	•	_	
RETURN	RET	RET / END	_	

7. **ADJUST**

ADJUGI				
ADJUST				
	SHARPNESS	ON,OFF		
SHARPNESS	LEVEL	0~100(50)	0~100(50)	
SHARPNESS	RESOLUTION	ON,OFF		
	RETURN	RET / END		
		GAMMA	USER,0.45,0.50,0.55,0.60,0.65,0. 70,0.75,0.80,0.85.0.90,0.95,1.00	
	LCD	BLUE GAIN	0~100	
		RED GAIN	0~100	
MONITOR		RETURN	RET / END	
		BALCK LEVEL	0~30	
	CRT	BLUE GAIN	0~100	
	CKI	RED GAIN	0~100	
		RETURN	RET / END	
OSD	TEXT COLOR	1~8		
	OUTLINE	OFF, ON		
	RETURN	RET / END		
LSC	ON,OFF		_	
NTSC / PAL	NTSC,PAL			
RETURN	RET / END			

RESET 8.

INCOLI	
RESET	
FACTORY	
RETURN	RET / END

9. **EXIT**

DIP SWITCH



- N/A 1.
- 2. Day and night mode switch
- N/A
- 3. 4. Reflection LED on/off switch
- 5. Piranha LED high/low power switch
- 6. Reflection LED high/low power switch
- 7. LED light
- OSD control button

SPECIFICATIONS

Image Sensor 1/2.8" SONY CMOS : 2.0 Megapixel Resolution 1920(H) x 1080(V) @ 25/30 FPS Video Output SDI / CVBS Defog OFF / Low / Middle / High Lens Shading Compensation OFF / ON Electronic Shutter Auto 1/60 (1/50) ~ 1/50,000 sec / Flk Minimum Illumination 0.02Lux (F1.2, AGC ON) DWDR / WDR Function OFF / Low / Middle / High IR LED 36pcs IR LED (18pcs Piranha / 18pcs Reflection)	
Video Output SDI / CVBS Defog OFF / Low / Middle / High Lens Shading Compensation OFF / ON Electronic Shutter Auto 1/60 (1/50) ~ 1/50,000 sec / Flk Minimum Illumination 0.02Lux (F1.2 , AGC ON) DWDR / WDR Function OFF / Low / Middle / High IR LED 36pcs IR LED (18pcs Piranha / 18pcs Reflection)	
Defog OFF / Low / Middle / High Lens Shading Compensation OFF / ON Electronic Shutter Auto 1/60 (1/50) ~ 1/50,000 sec / Flk Minimum Illumination 0.02Lux (F1.2 , AGC ON) DWDR / WDR Function OFF / Low / Middle / High IR LED 36pcs IR LED (18pcs Piranha / 18pcs Reflection)	
Lens Shading Compensation OFF / ON Electronic Shutter Auto 1/60 (1/50) ~ 1/50,000 sec / Flk Minimum Illumination 0.02Lux (F1.2 , AGC ON) DWDR / WDR Function OFF / Low / Middle / High IR LED 36pcs IR LED (18pcs Piranha / 18pcs Reflection)	
Electronic Shutter Auto 1/60 (1/50) ~ 1/50,000 sec / Flk Minimum Illumination 0.02Lux (F1.2 , AGC ON) DWDR / WDR Function OFF / Low / Middle / High IR LED 36pcs IR LED (18pcs Piranha / 18pcs Reflection)	
Minimum Illumination 0.02Lux (F1.2 , AGC ON) DWDR / WDR Function OFF / Low / Middle / High IR LED 36pcs IR LED (18pcs Piranha / 18pcs Reflection)	
DWDR / WDR Function OFF / Low / Middle / High IR LED 36pcs IR LED (18pcs Piranha / 18pcs Reflection)	
IR LED 36pcs IR LED (18pcs Piranha / 18pcs Reflection)	
especial Laboration (in the control of the control	
IR Distance Up to 250ft / 80m	
AGC Low / High / OFF	
BLC BLC / HSBLC / OFF	
White Balance AWC-SET / MANUAL / INDOOR / OUTDOOR / ATW	
Lens 6.0~50.0mm Varifocal Megapixel Lens / F1.4	
Camera Title ON / OFF	
Day & Night Auto	
SMART NR ON / OFF	
2DNR & 3 DNR ON / OFF	
Sens-up ON / OFF (Selectable range 2X ~ 30X)	
Picture Effect Mirror / V-FLIP / ROTATE	
OSD Control Yes	
OSD Language English, Chinese, Japanese	
Mechanical IR Cut Auto / Day / Night	
Power Source 12V DC / 24V AC	
Power Consumption 12V DC: 14.4W / 24V AC: 13.5W	
Power Current 12V DC: 120mA max. / 24V AC: 950mA max.	
IP Rating IP67	
Operating Temperature 14°F ~ 122°F / -10°C ~ 50 °C	
Storage Temperature -4°F ~ 158°F / -20°C ~ 70°C	
Dimension (W x H x L) 3.94 x 7.81 x 8.83 inches / 100 x 198.5 x 224.2 mm	
Net Weight 4.41 lbs / 2 kg	

^{*}Specifications are subject to change without notice.

PAL Version also available.